IP-CM82-BGM In-Ceiling POE Speaker Preliminary Technical Information





Preliminary Specifications: IP-CM82-BGM

Tile bridge included

System Type	8-inch coaxial, in-ceiling, ported (64-watt transformer for	
System type	25/70.7/100-volt or transformer bypass)	
Impedance (nominal) ¹	16 ohm	
Sensitivity dB @ 2.83 V/1 m	86.0 dB	
Sensitivity dB @ 1 W/1 m ²	89.0 dB	
Frequency Response (- 3 dB) ³	70 Hz - 18 kHz	
Frequency Response (-10 dB) ³	55 Hz - 22 kHz	
Max. Program Power ⁴	128 W	
Max. Continuous Power RMS ⁵	64 W	
Max. Power SPL @ 1 m 6	107.0 dB	
Coverage Angle (-6 dB @ 2 kHz)	105°	
Coverage Angle (-6 dB @ 10 kHz)	40°	
Coverage Angle (averaged 2-10	95°	
kHz)		
Directivity Factor (Q)	5.4 (averaged 100 Hz - 10 kHz) ; 7.2 (2 kHz)	
Directivity Index (DI)	5.5 dB (averaged 100 Hz - 10 kHz); 8.6 dB (2 kHz)	
Tap Selector	Six-position rotary switch with transformer bypass position	
Transducer - Low-Frequency Driver	203 mm (8.0 in.) Polypropylene cone, butyl rubber surround	
Transducer - High-Frequency Driver	25 mm (1.0 in.) Silk dome tweeter	
Low-Frequency Voice Coil	25.4 mm (1.0 in.)	
Crossover Frequency	3.0 kHz	
Network Type: Low Pass	12 dB per octave, 2nd order	
Network Type: High Pass	12 dB per octave, 2nd order	
Enclosure Material	Drawn steel backcan with ABS baffle	
Grille	Painted steel	
Inputs	RJ45 ethernet port	
Colors	Black or white	
Backcan Diameter	245.6 mm (9.67 in.)	
Backcan Height	203.2 mm (8.0 in.)	
Visible Diameter	298.5 mm (11.75 in.)	
Visible Height	8.6 mm (0.34 in.)	
Mounting Hole Diameter	266.7 mm (10.50 in.)	
Min – Max Ceiling Thickness	0.9 mm (0.035 in.) – 40.6 mm (1.6 in.)	
Weight	4.1 kg (9.0 lbs.)	
Shipping Weight	4.5 kg (10.0 lbs.)	
Packaging	One per box	
Included accessories	Tile bridge, UL-listed flex conduit clamp, paint shield	
Optional accessories	Pre-construction bracket (AC-CM6-8EZ-PCB)	
Regulatory - UL	UL 1480 and 2043 pending	
Regulatory - CE	Approved	
RoHS	Approved	

1 Impedance listed per IEC 60268-5

- ² 1 W 1 m sensitivity determined using nominal impedance
- 3 Frequency response measured in half or full space as dictated by speaker mounting configuration
- 4 Max program power is 3 dB above max continuous power
- 5 Continuous power rating, EIA-426-B test
- ⁶ Max output based on max continuous power

Transformer Taps

70.7 V Output	100 V Output	25 V Ou	tput
64 W 107.0 dB	64 W 107.0 dB	8 W 98	8.0 dB
32 W 104.0 dB	32 W 104.0 dB	4 W 95	.0 dB
16 W 101.0 dB	16 W 101.0 dB	2 W 92	2.0 dB
8 W 98.0 dB	8 W 98.0 dB	1 W 89	0.0 dB
4 W 95.0 dB			

Preliminary Technical Information

- IP adressable, self powered (POE) speaker.
- One 8.0 inch (203 mm) polypropylene woofer with butyl rubber surround and one 1.0 inch (25 mm) silk dome tweeter.
- BeamRingTM technology for mid-range clarity and ultra wide off axis perfor-
- Easy-access six-position tap switch for 25/70.7/100-volt and transformer bypass settings allows for easy ordering, stocking and installation.
- Tuned port on baffle for added musicality and bass response down to 55 Hz (-10 dB).
- Reduced amplification costs and maximum efficiency of 89.0 dB sensitivity, 16 ohm impedance.
- Incorporates a painted steel grille for lasting durability.
- · Adaptable to material thicknesses ranging from 0.035 inch (0.9 mm) to 1.6 inch (40.6 mm).
- UL 1480 and 2043 pending.
- · High-quality black or white painted finish. Custom colors available.
- Included accessories: Tile bridge, UL listed 0.5-inch conduit clamp, paint shield.
- Optional accessories: Color-coded (green) pre-construction bracket (AC-CM6-8EZ-PCB).

Description

The IP-CM82-BGM is an 8-inch coaxial two-way blind-mount in-ceiling speaker which delivers true high-efficiency and performance across the operating bandwidth. By incorporating an 8-inch polypropylene driver with a butyl rubber surround and a 1-inch silk dome tweeter in a sealed drawn steel backcan with a tuned port, this speaker delivers maximum frequency response (55 Hz - 22 kHz, - 10 dB) in an integrated enclosure design.

Mounting hardware is included and features a constant-tension fixed-wing mounting system with a 21-gauge "fullmetal" steel tile bridge ensuring rapid and secure installation in any sheetrock or drop-tile application. For easy ordering, stocking and installation, this series includes a color-coded (green) tile bridge and optional pre-construction bracket, as well as a six-position tap switch for 25-, 70.7- and 100-volt applications with a

IP-CM82-BGM In-Ceiling POE Speaker Preliminary Technical Information



transformer bypass position.

Applications

Developed specifically for paging and background music applications in conjunction with the SoundTube IP system, the IP-CM82-BGM is ideal for hotels, education, hospitals, retail stores, restaurants, airports, churches or boardrooms. Indeed, the entire IP-CM-BGM series is engineered for installations where high-efficiency, added bass response and rapid installation are critical attributes. For applications requiring additional bass response, SoundTube's CM1001d subwoofer provides true low-end response down to 50 Hz.

Patented SoundTube **Technologies**

SoundTube Entertainment and the MSE Audio Group constantly develop new technologies which enhance audio product performance. SoundTube Entertainment innovations are protected by multiple U.S. and international patents, which explicitly cover SoundTube dome, enclosure and dispersion technologies. The MSE Audio Group actively defends its patents in order to protect SoundTube resellers and end-users.

Technical Data and Specification Tools

Technical Data

SoundTube Entertainment strives to provide complete and effective technical information and data to dealers, engineers and designers. All data are available from SoundTube Entertainment or at www.soundtube.com.

Technical data and downloads include: EASETM data – 3-D polar plots.

EASETM Address - 2-D modeling for distributed systems

Autodesk® Revit® software

Tech Sheets - Technical information and architectural specs for system engineers SoundTubeSPECTM – Proprietary speaker placement software

Independent Data Acquisition and Verification

All data for SoundTube speakers is independently collected from and verified by NWAA Labs (www.nwaalabs. com) using their proprietary MACH testing system. All data is collected and analysed according to ASTM, ISO and AES standards using EASERA, TEF and MLSSA. Full balloon data including both phase and magnitude is compiled into a variety of formats including EASE 4.x, GLL and CLF.

Architectural Specifications

The loudspeaker shall consist of one 203 mm (8.0 in.) low-frequency transducer and one 25 mm (1.0 in.) high-frequency transducer with a frequency-dividing network installed in a ported enclosure. The low-frequency voice coil diameter shall be 25.4 mm (1.0 in.). The low-frequency transducer shall have a polypropylene cone material with a butyl rubber surround. The high-frequency transducer shall be constructed of silk material using a balanced-dome configuration.

Performance specifications of a typical production unit shall be as follows: Useable frequency range shall extend from 55 Hz - 22 kHz (-10 dB). The loudspeaker shall be available with selectable 25/70.7/100-volt and transformer bypass tap switch. The frequency dividing network shall have a crossover frequency of 3.0 kHz. Rated power capacity of the components and network shall be at least 64 watts continuous RMS and conform to EIA-426-B testing. Maximum continuous output at 1 meter shall be at least 107.0 dB.

The backcan shall be constructed of galvanized steel with an ABS plastic baffle. The grille shall be constructed of painted steel. Shipped complete with UL-listed flex conduit connector, color coded tile bridge (to match color-coded backcan), grille, and paint shield, the integrated in-ceiling speaker is engineered for high performance and rapid installation in plenum spaces. The unit incorporates three additional attachment points for added security, or where required by code.

Installation for the speaker shall be by two-screw blind-mount constanttension fixed-wing assembly and shall attach to ceiling thicknesses ranging from 0.04 inches to 1.60 inches. The external wiring shall be via RJ45 ethernet port, accepting standard RJ45 ethernet cable.

The maximum backcan dimension shall be no more than 203.2 mm (8.0 in.) in height by 245.6 mm (9.67 in.) in diameter. The maximum visible dimensions shall be no more than 8.6 mm (0.34 in.) in height by 298.5 mm (11.75 in.) in diameter. The unit is factory preset to the 64-watt setting in the 70.7-volt operating mode, with a tap switch located on the front baffle.

The system shall be the SoundTube IP-CM82-BGM for both low- and highimpedance applications.

SoundTube Entertainment

6430 North Business Park Loop Park City, Utah 84098 Phone 435.647.9555 435.647.9666 Fax Toll Free 800.647.TUBE www.soundtube.com

All SoundTube products come with a 5-year limited warranty.





Frequency Response	Phase/Impedance Reponse
Vertical Beamwidth	Directivity Index (DI)

IP-CM82-BGM | In-Ceiling POE Speaker Preliminary Technical Information

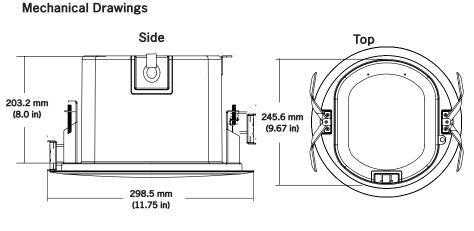


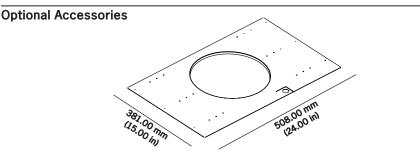
 Polar Plots
 Horizontal Vertical

 125 Hz
 250 Hz
 500 Hz
 1,000 Hz

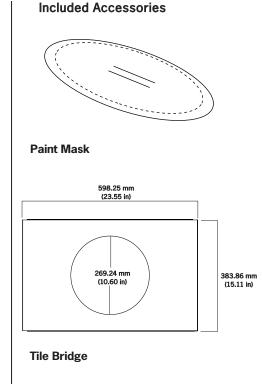
2,000 Hz 4,000 Hz 8,000 Hz 10,000 Hz

Technical data, EASE™ plots, SoundTubeSPEC™ software and product downloads available at **www.soundtube.com**





Pre-Construction Bracket (AC-CM6-8EZ-PCB)



SoundTube Entertainment manufactures a complete line of speakers for: